Absolute Maximum Ratings

EYP-TPA-0780-03000-4006-BTU02-0000




2023-01-18

TAPERED AMPLIFIER Semiconductor Optical Amplifier



General Product Information	
Product	Application
780 nm Tapered Amplifier	Spectroscopy
14 Pin Butterfly Package	
with PM Fiber and FC/APC Connector (Input)	
and collimated Output Beam	



Parameter Symbol min typ max Storage Temperature -40 T_S 85 Operational Temperature at Case °C -20 75 T_C 5 Forward Current I_F Α Reverse Voltage V 2 V_R Output Power P_{opt} W 3.2 TEC Current 5 Α I_{TEC} ٧ 7 TEC Voltage V_{TEC}

Measurement Conditions / Comments Stress in excess of one of the Absolute Maximum Ratings may damage the laser. Please note that a damaging optical power level may occur although the maximum current is not reached. These are stress ratings only, and functional operation at these or any other conditions beyond those indicated under Recommended Operational Conditions is not implied.

Recommended Operational Conditions					
Parameter	Symbol	Unit	min	typ	max
Operational Temperature at Case	T _{case}	°C	0		50
Operational Temperature at Chip	T_LD	°C	10	25	35
Forward Current	I _F	Α			4.5
Input Power	P _{opt}	mW	10		50
Output Power	P _{opt}	W			3

Measurement Conditions / Comments
measured with integrated thermistor
seeding required above 2 A
with proper injection from a seed laser

Parameter	Symbol	Unit	min	typ	max
Wavelength	λ	nm		780	
Gain Width (FWHM)	Δλ	nm		20	
Operational Current	I _{Op Gain}	А			4.5
Output Power	P_{opt}	W	3		
Polarization				TM	
Amplification	G	dB		23	
Temp. Coefficient of Wavelength	dλ / dT	nm/K		0.3	

Measurement Conditions / Comments				
3 W				
E field perpendicular to base plate				
at recommended maximum forward current				



EYP-TPA-0780-03000-4006-BTU02-0000

Revision 0.70 2023-01-18

TAPERED AMPLIFIER Semiconductor Optical Amplifier



Characteristics at T _{LD}					cont'd
Parameter	Symbol	Unit	min	typ	max
Beam Diameter horizontal	d	mm		1	
Output Divergence parallel	Θ_{out}	mrad		3	
Output Divergence perpendicular	$\Theta_{\text{out}\perp}$	mrad		3	

Measurement Conditions / Comments
1/e²
1/e² (full angle)
1/e² (full angle)

Thermoelectric Cooler					
Parameter	Symbol	Unit	min	typ	max
Current	I _{TEC}	А		1.2	
Voltage	U_TEC	V		2	
Power Dissipation (total loss at case)	P _{loss}	W		8	
Temperature Difference	ΔΤ	K			40

Measurement Conditions / Comments
Popt '= 3 W; ΔT '= 20 K
Popt '= 3 W; ΔT '= 20 K
Popt '= 3 W; ΔT '= 20 K
Popt '= 2 W





Revision 0.70 2023-01-18

TAPERED AMPLIFIER Semiconductor Optical Amplifier



Thermistor (Standard NTC Type)				
Parameter	Symbol U	Init min	typ	max
Resistance	R		10	
Beta Coefficient	b		3892	
Steinhart & Hart Coefficient A	А		1.1293 x 10	3
Steinhart & Hart Coefficient B	В		2.3410 x 10	-4
Steinhart & Hart Coefficient C	С		8.7755 x 10	-8

Measurement Conditions / Comments
25° C
0° 50° C



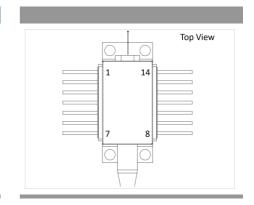


2023-01-18

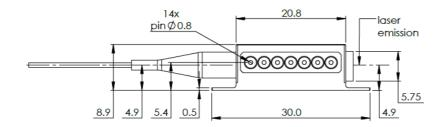
TAPERED AMPLIFIER Semiconductor Optical Amplifier



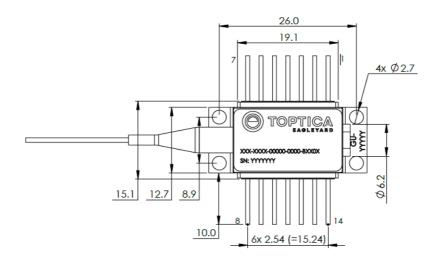
Pin Assignment	
1 Thermoelectric Cooler (+)	14 Thermoelectric Cooler (-)
2 Thermistor	13 not connected
3 not connected	12 not connected
4 not connected	11 Amplifier (Cathode)
5 Thermistor	10 Amplifier (Anode)
6 not connected	9 not connected
7 not connected	8 not connected



Package Drawings







Caution. Excessive mechanical stress on the package can lead to a damage of the laser.

See instruction manual on www.toptica-eagleyard.com

SWZ-23-0117-1237

Parameter





Revision 0.70 2023-01-18

TAPERED AMPLIFIER Semiconductor Optical Amplifier



Fiber and Connector Type (Input)

- aramotor		
PM Fiber	900 / 125 / 5.5 μm, UV/Polyester-elastomer Coating	
	length: 1 +/-0.1 m	
Connector	FC/APC	
	narrow key / 2 mm	
	narrow key / 2 mm	

Measurement Conditions / Comments

Unpacking, Installation and Laser Safety

Unpacking the taperd amplifier should only be done at electrostatic safe workstations (EPA). Though protection against electro static discharge (ESD) is implemented in the laser package, charges may occur at surfaces. Please store this product in its original package at a dry, clean place until final use. During device installation, ESD protection has to be maintained.

The TPA diode type is known to be sensitive against thermal stress. It should not be operated without appropriate injection from a seed laser. Operating at moderate temperatures on proper heat sinks willI contribute to a long lifetime of the diode.

This amplifier is designed for the setup of MOPA systems. Appropriate seed lasers are DFB lasers of the type EYP-DFB-xxxx-xxxxx-1500-BFY12-000x with matching wavelengths. An external fiber isolator should be used between seed laser and amplifier in order to suppress backreflections that may disturb the

Each tapered amplifier will come with an individual test protocol verifying the parameters given in this document.





MAX. OUTPUT POWER 3.2 W





with 21 CFR 1040.10 and 1040.40